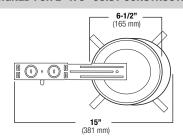
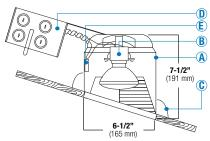
B36RIC

6" Slope IC Remodel Housing

LAMP WATTAGE: (1) MAXIMUM 75W R/PAR30, 60W A19, 65W BR30









ITEM SELECTOR: (Please check the hoves below for the ontion desired)

Catalog Number:	
Project Name:	
Note:	Туре:

DESCRIPTION

Thermally protected, IC rated specification grade remodel recessed housing. For remodeling installations where housing will be in direct contact with insulation. Designed for sloped ceiling applications where the ceiling pitch ranges from 2/12 to 6/12. Accommodates up to 75W PAR30, R30 lamps, 60W A19 lamps and 65W BR30 lamps. Four remodel clips are easily retractable for fixture removal if necessary. Junction box is provided with eight 1/2" KOs and four Romex knockouts with strain relief."

SPECIFICATION

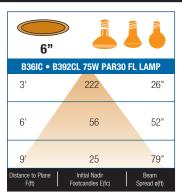
- 1. HOUSING Die-formed, all aluminum construction for maximum heat dissipation and rust protection. "
- 2. SOCKET Medium base screw shell porcelain socket preinstalled on a mounting bracket is specially designed to swivel and rotate so the lamp could be aligned properly. The lamp will aim straight down regardless of the ceiling pitch.
- 3. INSTALLATION Four preinstalled spring clips which secure the housing firmly into ceiling to accommodate different ceiling thicknesses from ½" to 1-3/8"."
- 4. JUNCTION BOX through-branch cir-cuit wiring and has eight ½" KOs and four Romex knock-outs with strain relief.
- 5. THERMAL PROTECTION Standard thermal protection device guards against improper installation, overlamping and misuse of insulation material."

FEATURES

- Thermally Protected IC Remodel housing.
- The socket bracket is specially designed to swivel and rotate so the lamp could be aligned properly. The lamp will aim straight down regardless of the ceiling pitch.
- · Adjustable socket bracket with a slope indicator provides consistent lamp alignment and setup.

Submittal form is available @ www.iuseelite.com

Tel: 323-888-1973 • Fax: 323-888-1977



BEAM DIA. MEASURED AT 50% OF NADIR F.C.

- Unit slips through 6-1/2" ceiling opening."
- · Four Preinstalled spring clips which secure the housing firmly into ceiling and accommodate different ceiling thicknesses from 1/2" to 1-3/8"."
- Wire through junction box.
- Can be installed from below the ceiling.
- Dependable, favorable design and effortless installation."
- 7-1/2" height allows use in 2" x 8" joist construction."
- Preinstalled socket cap provides electrical contact protection against dust, paint and over spray."

AIR-SHUT

- · Gasket to prevent air flow from heated or air conditioned spaces.
- . Meets all national air flow requirements.

TYPE	AIR-SHUT	TRIM TYPE	BAFFLE	REFLECTOR	TRIM/RING
B36RIC	□ AT	□ B391	□ w	□ CL	□ WH
		□ B392	□ P	□ RG	□ BK
		□ B602	□ SN	□ W	□ SN
		□ B646	□ CP	□ MB	□ CP
		□ B663	□ BZ	□ BZ	□ CH
		□ B673		□ CP	□ PB
		□ B601		□ SN	□ BZ
		☐ B601L		□ SHZ	
		□ B605			
		□ B605L			

_					
- Ci	n۵	cifi	LC 2	tın	ne
-OI	JG	UIII	ıva	uv	ПO

B36RIC

AIR-SHUT OPTION TRIM TYPE BAFFLE REFLECTOR GLASS





*For custom baffle, reflector, trim ring, glass color and lens options, please consult factory.

6" Slope Ceiling **Incandescent Trims**

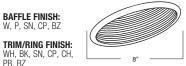
(LAMP WATTAGE: (1) MAXIMUM 75W R/PAR30, 60W A19, 65W BR30)

Catalog Number:	
Project Name:	
Noto	Tyne

B391CP-CP



BAFFLE FINISH: W, P, SN, CP, BZ TRIM/RING FINISH:



B394P-WH PAR38/R40 STEPPED BAFFLE



BAFFLE FINISH: W, P, SN, CP, BZ

TRIM/RING FINISH: WH, BK, SN, CP, CH,

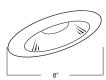


B392CL-WH R30/PAR30 REFLECTOR



REFLECTOR FINISH: CL, RG, W, MB, CP, SN, BZ

TRIM/RING FINISH: WH, BK, SN, CP, CH, PB, BZ



B395CP-WH R38/PAR40 REFLECTOR



REFLECTOR FINISH: CL, RG, W, MB, CP,

TRIM/RING FINISH: WH, BK, SN, CP, CH, PB. BZ



B601CP **METAL ALBALITE LENS**



TRIM/RING FINISH: WH, BK, SN, CP, CH, PB, BZ



LENS: ALBALITE

B601L



TRIM/RING FINISH:



PLASTIC ALBALITE LENS







WH, BK, SN, CP, CH, PB, BZ



LENS: FRESNEL

TRIM/RING FINISH:

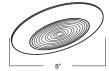


PLASTIC FRESNEL LENS



LENS: FRESNEL


TRIM/RING FINISH:



B663PB **PAR30 GIMBAL RING**



TRIM/RING FINISH: WH, BK, SN, CP, CH, PB, BZ



B673P-0V PAR30 BAFFLE W/ GIMBAL RING



BAFFLE FINISH: W, P, SN, CP

TRIM/RING FINISH:



BAFFLE	REFLECTOR	TRIM RING
W White	CL Chrome	WH White
P Black	RG Gold	BK Black
SN Satin Nickel	W White	SN Satin Nickel
CP Copper	MB Black	CP Copper
BZ Bronze	CP Copper	CH Chrome
	SN Satin Nickel	PB Polish Brass
		BZ Bronze
CP Copper	MB Black CP Copper	CP Copper CH Chrome PB Polish Brass

*For custom baffle, reflector, trim ring, glass color and lens options, please consult factory.





B36RIC

6" Slope IC Remodel Housing

LAMP WATTAGE: (1) MAXIMUM 75W R/PAR30, 60W A19, 65W BR30









ITEM SELECTOR: (Please check the hoves below for the ontion desired)

Catalog Number:	
Project Name:	
Note:	Туре:

DESCRIPTION

Thermally protected, IC rated specification grade remodel recessed housing. For remodeling installations where housing will be in direct contact with insulation. Designed for sloped ceiling applications where the ceiling pitch ranges from 2/12 to 6/12. Accommodates up to 75W PAR30, R30 lamps, 60W A19 lamps and 65W BR30 lamps. Four remodel clips are easily retractable for fixture removal if necessary. Junction box is provided with eight 1/2" KOs and four Romex knockouts with strain relief."

SPECIFICATION


- 1. HOUSING Die-formed, all aluminum construction for maximum heat dissipation and rust protection. "
- 2. SOCKET Medium base screw shell porcelain socket preinstalled on a mounting bracket is specially designed to swivel and rotate so the lamp could be aligned properly. The lamp will aim straight down regardless of the ceiling pitch.
- 3. INSTALLATION Four preinstalled spring clips which secure the housing firmly into ceiling to accommodate different ceiling thicknesses from ½" to 1-3/8"."
- 4. JUNCTION BOX through-branch cir-cuit wiring and has eight ½" KOs and four Romex knock-outs with strain relief.
- 5. THERMAL PROTECTION Standard thermal protection device guards against improper installation, overlamping and misuse of insulation material."

FEATURES

- Thermally Protected IC Remodel housing.
- The socket bracket is specially designed to swivel and rotate so the lamp could be aligned properly. The lamp will aim straight down regardless of the ceiling pitch.
- · Adjustable socket bracket with a slope indicator provides consistent lamp alignment and setup.

Submittal form is available @ www.iuseelite.com

Tel: 323-888-1973 • Fax: 323-888-1977



BEAM DIA. MEASURED AT 50% OF NADIR F.C.

- Unit slips through 6-1/2" ceiling opening."
- · Four Preinstalled spring clips which secure the housing firmly into ceiling and accommodate different ceiling thicknesses from 1/2" to 1-3/8"."
- Wire through junction box.
- Can be installed from below the ceiling.
- Dependable, favorable design and effortless installation."
- 7-1/2" height allows use in 2" x 8" joist construction."
- Preinstalled socket cap provides electrical contact protection against dust, paint and over spray."

AIR-SHUT

- · Gasket to prevent air flow from heated or air conditioned spaces.
- . Meets all national air flow requirements.

TYPE	AIR-SHUT	TRIM TYPE	BAFFLE	REFLECTOR	TRIM/RING
B36RIC	□ AT	□ B391	□ w	□ CL	□ WH
		□ B392	□ P	□ RG	□ BK
		□ B602	□ SN	□ W	□ SN
		□ B646	□ CP	□ MB	□ CP
		□ B663	□ BZ	□ BZ	□ CH
		□ B673		□ CP	□ PB
		□ B601		□ SN	□ BZ
		☐ B601L		□ SHZ	
		□ B605			
		□ B605L			

_					
- Ci	n۵	cifi	LC 2	tın	ne
U	JG	UIII	ıva	uv	ПO

B36RIC

AIR-SHUT OPTION TRIM TYPE BAFFLE REFLECTOR GLASS





*For custom baffle, reflector, trim ring, glass color and lens options, please consult factory.

6" Slope Ceiling **Incandescent Trims**


(LAMP WATTAGE: (1) MAXIMUM 75W R/PAR30, 60W A19, 65W BR30)

Catalog Number:	
Project Name:	
Noto	Tyne

B391CP-CP



BAFFLE FINISH: W, P, SN, CP, BZ TRIM/RING FINISH:



B394P-WH PAR38/R40 STEPPED BAFFLE



BAFFLE FINISH: W, P, SN, CP, BZ

TRIM/RING FINISH: WH, BK, SN, CP, CH,




B392CL-WH R30/PAR30 REFLECTOR



REFLECTOR FINISH: CL, RG, W, MB, CP, SN, BZ

TRIM/RING FINISH: WH, BK, SN, CP, CH, PB, BZ



B395CP-WH R38/PAR40 REFLECTOR



REFLECTOR FINISH: CL, RG, W, MB, CP,

TRIM/RING FINISH: WH, BK, SN, CP, CH, PB. BZ



B601CP **METAL ALBALITE LENS**



TRIM/RING FINISH: WH, BK, SN, CP, CH, PB, BZ



LENS: ALBALITE

B601L



TRIM/RING FINISH:



PLASTIC ALBALITE LENS







WH, BK, SN, CP, CH, PB, BZ



LENS: FRESNEL

TRIM/RING FINISH:




PLASTIC FRESNEL LENS



LENS: FRESNEL


TRIM/RING FINISH:



B663PB **PAR30 GIMBAL RING**



TRIM/RING FINISH: WH, BK, SN, CP, CH, PB, BZ



B673P-0V PAR30 BAFFLE W/ GIMBAL RING



BAFFLE FINISH: W, P, SN, CP

TRIM/RING FINISH:



BAFFLE	REFLECTOR	TRIM RING
W White	CL Chrome	WH White
P Black	RG Gold	BK Black
SN Satin Nickel	W White	SN Satin Nickel
CP Copper	MB Black	CP Copper
BZ Bronze	CP Copper	CH Chrome
	SN Satin Nickel	PB Polish Brass
		BZ Bronze
CP Copper	MB Black CP Copper	CP Copper CH Chrome PB Polish Brass

*For custom baffle, reflector, trim ring, glass color and lens options, please consult factory.

