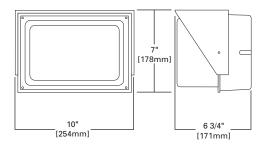
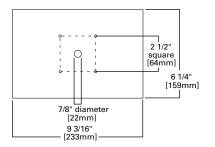
DIMENSIONS



MOUNTING DETAIL



ORDERING INFORMATION

Lamp Type Pulse Start Metal Halide (MP) Metal Halide (MH)

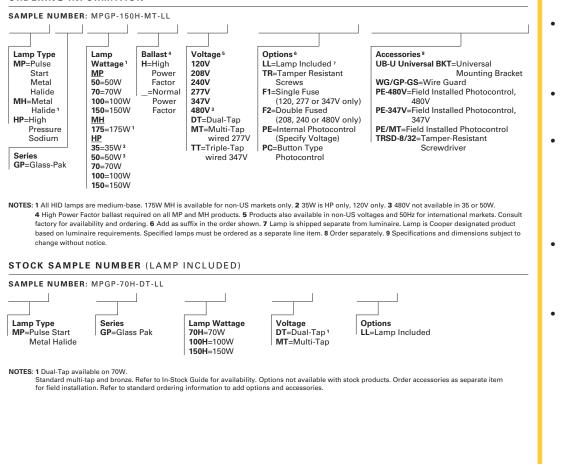
High Pressure Sodium (HP)

Wattage

175W

70, 100, 150W

70, 100, 150W



Voltage Chart

DT=Dual-Tap

MT=Multi-Tap

TT=Triple-Tap

120/277V (wired 277V) 120/208/240/277V (wired 277V)

120/277/347V (wired 347V)

COOPER LIGHTING - LUMARK

DESCRIPTION

The Lumark Glass-Pak is constructed of premium die-cast aluminum and features a borosilicate glass lens.



GP GLASS-PAK

35-175W High Pressure Sodium Pulse Start Metal Halide Metal Halide

WALL MOUNT

- U.L. listed for wet locations. CSA certified
- Die-cast aluminum housing finished in architectural dark bronze polyester powder coat
- Precision aluminum reflector/ visor system directs light down and out, eliminating glare and wasted light
- Optical system is sealed with foam-in-place silicone gasketing
- Can be mounted to any vertical surface. 1/2" knockouts on side of housing accommodate surface-mounted conduit, or back plate can be mounted to 4" octagonal J-box
- Prismatic borosilicate glass refractor provides excellent beam distribution without lens yellowing
- Approximate net weight: 18 lbs. (8 kgs.)